INL/MIS-24-78336-Revision-0



## **Pu-238 Production At Idaho National Laboratory**

June 2024



Andrew John Zillmer, Erik S Rosvall, Jill R Mitchell, William Spencer Green, Brittany Jean Grayson, Ryan L Marlow, Austen David Fradeneck, Jonathan K Foster, Kevin M Geddes, Mark A Hill, Paul Francis O'Donnell Jr



INL is a U.S. Department of Energy National Laboratory operated by Battelle Energy Alliance, LLC

#### DISCLAIMER

This information was prepared as an account of work sponsored by an agency of the U.S. Government. Neither the U.S. Government nor any agency thereof, nor any of their employees, makes any warranty, expressed or implied, or assumes any legal liability or responsibility for the accuracy, completeness, or usefulness, of any information, apparatus, product, or process disclosed, or represents that its use would not infringe privately owned rights. References herein to any specific commercial product, process, or service by trade name, trade mark, manufacturer, or otherwise, does not necessarily constitute or imply its endorsement, recommendation, or favoring by the U.S. Government or any agency thereof. The views and opinions of authors expressed herein do not necessarily state or reflect those of the U.S. Government or any agency thereof.

## **Pu-238 Production At Idaho National Laboratory**

Andrew John Zillmer, Erik S Rosvall, Jill R Mitchell, William Spencer Green, Brittany Jean Grayson, Ryan L Marlow, Austen David Fradeneck, Jonathan K Foster, Kevin M Geddes, Mark A Hill, Paul Francis O'Donnell Jr

June 2024

Idaho National Laboratory Idaho Falls, Idaho 83415

http://www.inl.gov

Prepared for the U.S. Department of Energy Under DOE Idaho Operations Office Contract DE-AC07-05ID14517 Andrew Zillmer Deputy Division Director Space Nuclear Power and Isotope Technologies


Contributors: Andrew Zillmer, William Green, Jill Mitchell, Erik Rosvall, Brittany Grayson, Ryan Marlow, Austen Fradeneck, Jonathan Foster, Kevin Geddes, Mark Hill, and Paul O'Donnell Jr

# Pu-238 Production at Idaho National Laboratory



# **Overview**

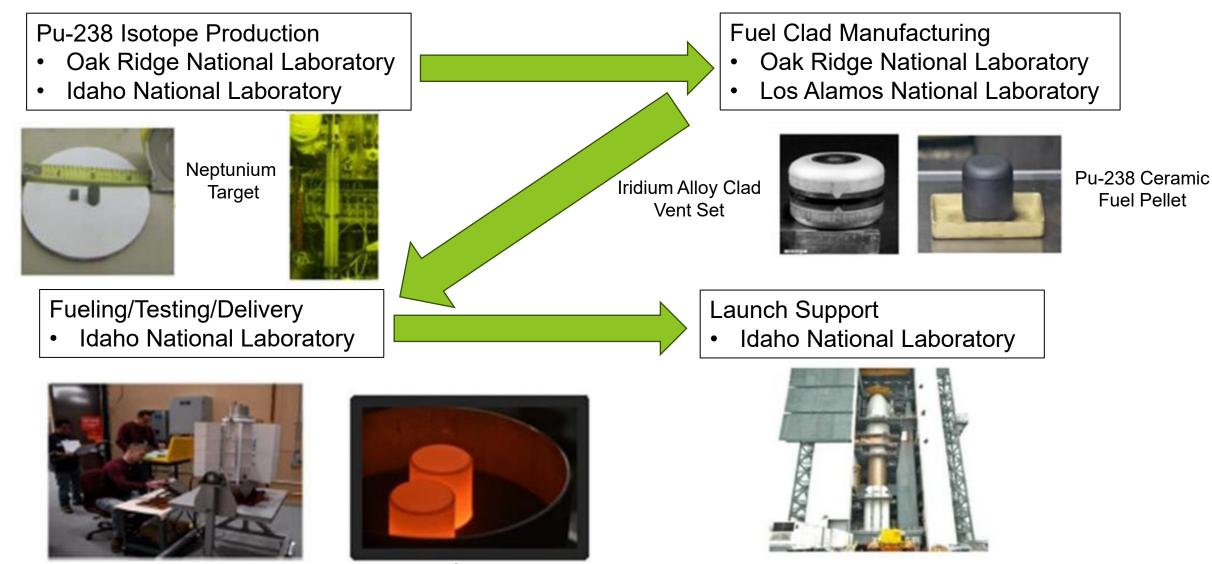
- Program Overview
- Recent Work
- Process Improvements
- Future Work



## **Pu-238 Production Background**

- One goal of the Constant Rate Production (CRP) program is to produce at least 1.5 kg of Pu-238 heat source material every year for future NASA deep space missions
  - Production in the Advanced Test Reactor (ATR) at INL and the High Flux Isotope Reactor (HFIR) at ORNL.
- INL is currently working to qualify as many positions as possible so Pu-238 production will be a backup experiment in these positions
  - If other experiments are having difficulty qualifying and miss the insertion date, Pu-238 production will replace the experiment
  - Enables better utilization of the ATR core by ensuring that positions are fully utilized
- Pu-238 production targets irradiated in ATR are fabricated and supplied by ORNL
- INL has worked with ORNL to advance the target designs for improved production rates, handling, and fabricability
- The northeast flux trap (NEFT), south flux trap (SFT), east flux trap (EFT), inner-A and H positions have all been qualified for the insertion of the ATR GEN I target.

## Pu-238 Oxide Fuel Life Cycle for RPS Program



**RPS** Testing

Fuel Clads

# **INL Pu-238 Production Life Cycle**

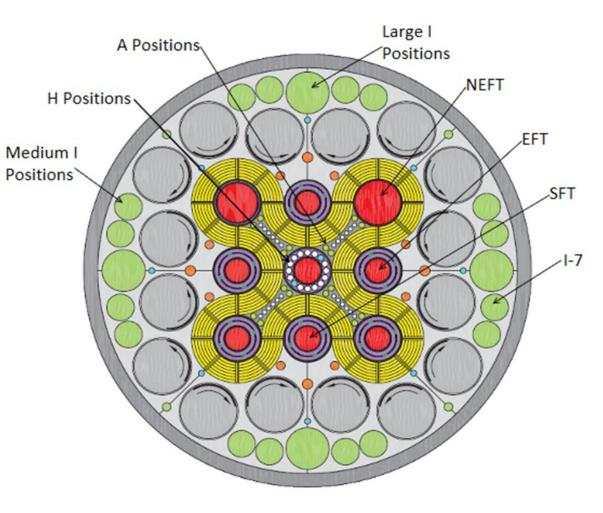
- INL packages and transfers Np-237 to Oak Ridge National Lab (ORNL)
- ORNL fabricates targets and inserts Np-237 pellets. Then ORNL ships a portion of the completed targets to the Idaho National Lab (INL) for irradiation and keeps some to be irradiated in the High Flux Isotope Reactor (HFIR).
- 3 Targets are irradiated in INL's Advanced Test Reactor (ATR) and HFIR to convert Np-237 to Pu-238. All targets are processed at ORNL.
  - ORNL processes the targets and ships the Pu-238 to Los Alamos National Lab (LANL)
- **5** LANL fabricates Pu-238 into iridium clad pellets and ships them to INL to fuel radioisotope thermoelectric generators (RTG).
- 6 INL fuels the RTG and performs acceptance testing. Then the RTG is shipped to support the identified launch window at Kennedy Space Center.

\*ORNL also irradiates the same design of targets in HFIR. Targets from both facilities are processed at ORNL and sent to LANL.



# **Recent Pu-238 Production Activities**

- All of the ATR inner core is qualified for ATR Gen 1 production target with 20% Np concentration
  - Allows 2 targets stacked on top of each other per irradiation position
- Completed qualification of a 30% Np concentration target in the ATR inner core
  - Increases production ~25% to 35% per target
  - Allows a running change at ORNL to move to higher performing target
- Current activities
  - Qualification for reduced loading in flux traps
    - Provides flexibility in the event of target supply disruptions from ORNL
  - Qualification of medium and large I positions
    - ~2 year irradiation campaign (~six cycles of 60 day length) with high assay material



# **Recent Pu-238 Production Quantities**

	CY2021	CY2023		Projected CY2024		
Position	169A	171A	171B	173A	173B	173C
Inner A		2				
н		2	2			
SFT	7	7	1			
NEFT		46	46	46	46	46
Totals by Cycle	7	57	49	46	46	46
Yearly Total	7	106		138		

## Number of Targets By Position

## Grams of Pu-238 by Position

	CY2021	CY2023		Projected CY2024		
Position	169A	171A	171B	173A	173B	173C
Inner A		6				
Н		6	6			
SFT	30	30	4			
NEFT		144	144	144	144	144
Totals by Cycle	30	186	154	144	144	144
Yearly Total	30	340		432		
Yearly Total Pu238 Heat Source	38	429		545		

#### HFIR GEN II Target

## **Target Progression**

• Initial irradiation in I-7

- Final Irradiation in the SFT
- 33.5" Long

**HFIR GEN II** • Single target per position centered around core centerline

- Initial irradiation in the NEFT
- Qualified for insertion into the NEFT, SFT, Inner A, and H positions
- 28.7" Long

ATR GEN I

ATR GEN I

30 vol-% Np

- Two targets per positions
- 20 vol-% Np Utilizes full height of ATR Core

- Same Target Body and pellet stack as the ATR GEN I Target
- Qualified for insertion into the NEFT, SFT, Inner A, and H positions
- Qualified up to 35 vol-% Np to simplify fabrication requirements

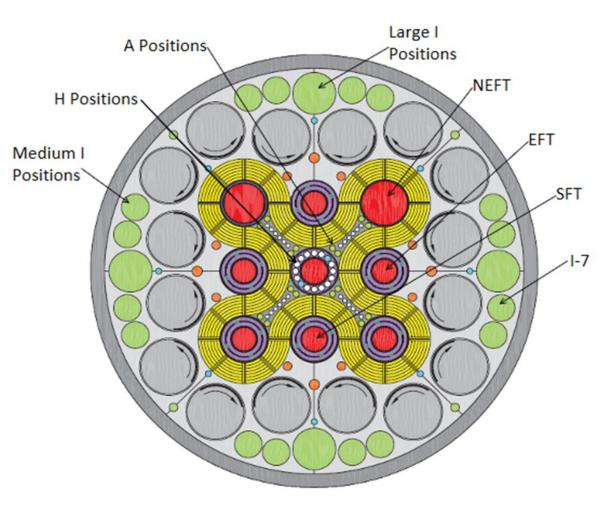
ATR GEN I Target

## **Production Increases from Improved Target Design**

Position	HFIR GEN II Average Production	ATR GEN I 20 vol-% Peak Production	ATR GEN I 30 vol-% Peak Production
EFT			5.67 grams
SFT	4.21 grams	4.67 grams	6.04 grams
NEFT		3.48 grams	5.65 grams
Н		3.41 grams	4.40 grams
Inner-A		3.66 grams	4.80 grams

\*All values are grams of Pu-238 per single target irradiated for 60 days in ATR

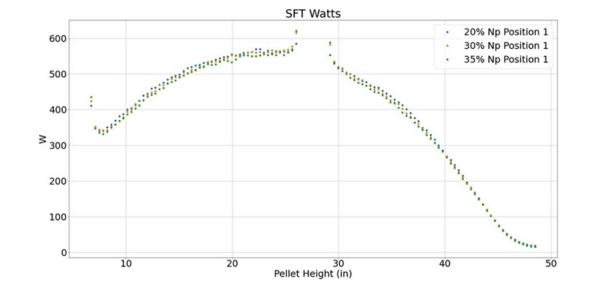
Evolutionary improvements in target design enables a 30% to 60% increase in production while using no additional irradiation positions



## **Neutronics Analysis 30% Np Qualification**

- The table below gives averages for production values at 60-days for a single target with 30 vol-% Np.
- The production rates and Np conversion parameters are for each of the individual positions. Each position is scaled to its respective bounding lobe power 22 MW in the NE, 25 MW for the inner-A and H positions, 25.7 MW in the S, and 23.7 in the E.
- Over a 60-day cycle, the NEFT has a maximum total production of 202 g Pu-238, the SFT has a maximum total production of 71.6 g Pu-238, and the EFT has a maximum total production of 67.4 g Pu-238.

Position	Avg. Pu-238 (g)	Avg. Assay (%)	Lobe Power (MW)	Number of Positions
EFT	4.82	89.5	23.7	7
SFT	5.11	88.9	25.7	7
NEFT	4.39	90.9	22	23
Н	4.15	93.3	25	14
Inner-A	3.90	93.7	25	8



# **Shipping Improvements**


Modified shipping containers to increase loading up to 5 targets rather than 1 per 85 gallon drum





Changed shipping carriers to ensure a firm delivery date, simplifying offload to the ATR canal

Target Installation Location





Interim storage cart was designed and built to allow target delivery when the ATR canal is unavailable

## **Future Work**

- Complete qualification of medium and large I positions
- Collaborate with ORNL for a clean sheet target design to increase production rates, improve fabricability, and decrease fabrication costs
- Complete design and build of a transfer cask for ORNL to unload a BRR cask at the REDC facility

# **Acknowledgments**

- This work was funded by
  - NASA Interagency Agreement # NNH19OB05A
  - DOE contract DE-AC05-00OR22725 and DE-AC07-05ID14517
- This work also leveraged the High Performance Computing Center at Idaho National Laboratory, which is supported by the Office of Nuclear Energy of the U.S. Department of Energy and the Nuclear Science User Facilities under Contract No. DE-AC07-05ID14517

# Idaho National Laboratory

## WWW.INL.GOV