



# Bison Analyses of Fuel Forms used in Small Modular Reactors

May 2024

*Changing the World's Energy Future*

Kyle A Gamble, Wen Jiang, Aysenur Toptan, Adam X Zabriskie, Jason D Hales



*INL is a U.S. Department of Energy National Laboratory operated by Battelle Energy Alliance, LLC*

#### **DISCLAIMER**

This information was prepared as an account of work sponsored by an agency of the U.S. Government. Neither the U.S. Government nor any agency thereof, nor any of their employees, makes any warranty, expressed or implied, or assumes any legal liability or responsibility for the accuracy, completeness, or usefulness, of any information, apparatus, product, or process disclosed, or represents that its use would not infringe privately owned rights. References herein to any specific commercial product, process, or service by trade name, trade mark, manufacturer, or otherwise, does not necessarily constitute or imply its endorsement, recommendation, or favoring by the U.S. Government or any agency thereof. The views and opinions of authors expressed herein do not necessarily state or reflect those of the U.S. Government or any agency thereof.

# **Bison Analyses of Fuel Forms used in Small Modular Reactors**

**Kyle A Gamble, Wen Jiang, Aysenur Toptan, Adam X Zabriskie, Jason D Hales**

**May 2024**

**Idaho National Laboratory  
Idaho Falls, Idaho 83415**

**<http://www.inl.gov>**

**Prepared for the  
U.S. Department of Energy  
Under DOE Idaho Operations Office  
Contract DE-AC07-05ID14517**



August 23, 2022

**K. A. Gamble**, A. Toptan, A. X.  
Zabriskie, W. Jiang, S. R.  
Novascone, J. D. Hales

# BISON Analyses of Fuel Forms Used in Small Modular Reactors

15<sup>th</sup> International Conference on CANDU Fuel

# Acknowledgments

- This research was conducted by a contractor of the U.S. Government under contract DE-AC07-05ID14517. Accordingly, the U.S. Government retains a non-exclusive, royalty-free license to publish or reproduce the published form of this report, or allow others to do so, for U.S. Government purposes. Funding was provided by the Nuclear Energy Advanced Modeling and Simulation (NEAMS) program.
- This research made use of the resources of the High Performance Computing Center at Idaho National Laboratory, which is supported by the Office of Nuclear Energy of the U.S. Department of Energy and the Nuclear Science User Facilities under Contract No. DE-AC07-05ID14517.



# Overview

- Introduction
- TRISO Fuel Capabilities
  - Failure modes
  - Failure analysis
  - Fission product diffusion in a pebble
- Metallic Fuel Capabilities
  - TREAT transients
  - X430 assessment
- Summary

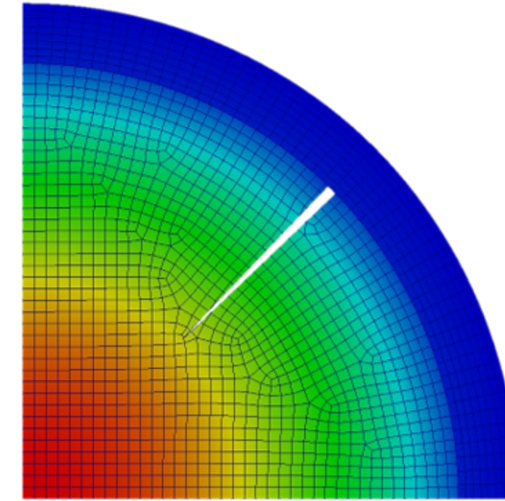
# Small Modular Reactor (SMR) Overview

- Designed for small scale electrical generation, flexible operation, and remote usage
- Many companies are pursuing their own designs using a wide variety of fuel concepts including light-water reactor, tri-structural isotropic (TRISO), and metallic fuels
- In the United States, since 2018 the U.S. Department of Energy has enabled research in advanced SMRs through funding opportunity announcements (FOAs)
- This talk focuses on capabilities of the BISON fuel performance code to simulation TRISO and metallic fuel concepts.

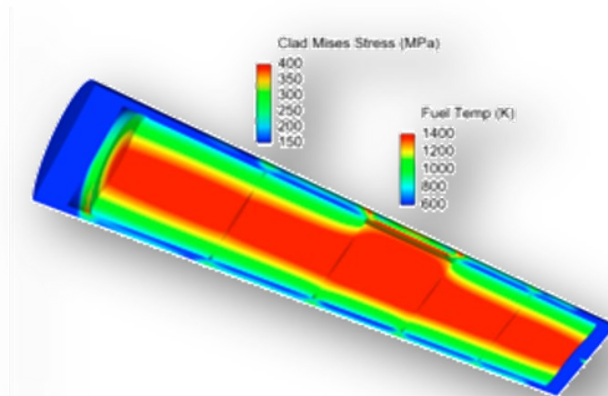
# The BISON Fuel Performance Code

- Finite element-based engineering scale fuel performance code built on MOOSE
- Solves the fully coupled thermo-mechanics and species diffusion equations in 1D, 1.5D, 2D axisymmetric or plane-strain, 2.5D, or full 3D
- Applicable to both steady and transient operation including LOCA and RIA accidents
- Used for LWR, ATF, TRISO, and metallic fuels
- Readily coupled to lower length scale material models
- Designed for efficient use on parallel computers
- Fully coupled implicit analysis
- Constantly evolving

2D axisymmetric (or 1.5D)



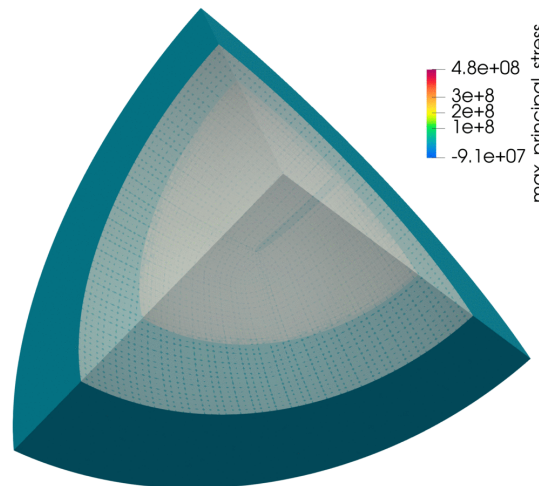
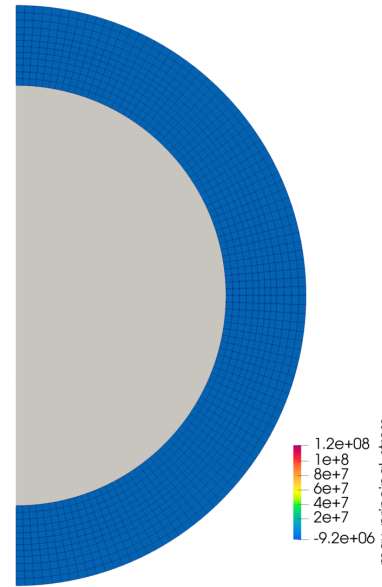
2D (or 2.5D) plane strain








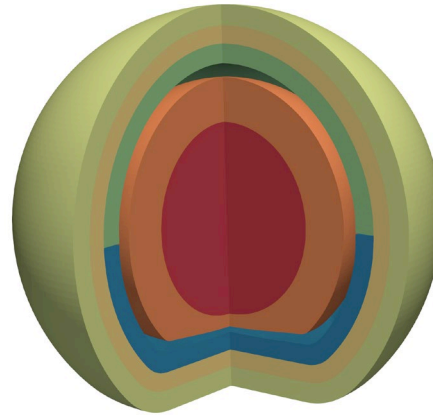

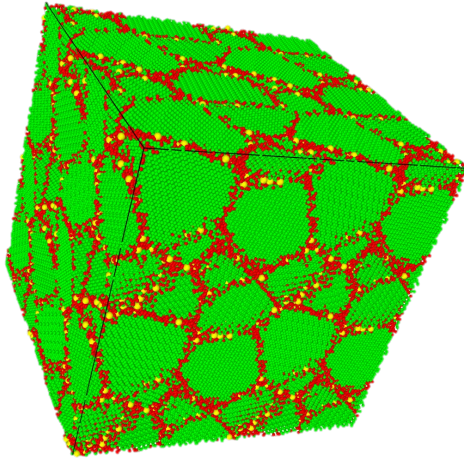
# BISON TRISO Fuel Capabilities

- TRISO Fuel Behavior
  - Kernel: volumetric swelling, burnup, thermal expansion, fission gas release
    - Fuel type: UCO,  $\text{UO}_2$ , and UN
  - Buffer and PyC: thermal expansion, irradiation-induced dimensional change (IIDC), and irradiation creep
  - SiC: elasticity and thermal expansion
  - Fission product transport/release
- Compact/Pebble Behavior
  - Graphite thermo-mechanical behaviors
  - Fission product transport through matrix



- TRISO Failure Modes
  - Pressure vessel failure (including asphericity)
  - Irradiation-induced PyC Cracking
  - Debonding
  - Kernel migration
  - Palladium penetration
  - SiC thinning
- TRISO Statistical Failure Analysis
  - Monte Carlo
  - Direct integration
  - Variance-reduction (importance sampling, subset simulation, etc.)

# Multi-scale TRISO Modeling Overview



## Lower-length scale modeling

- **Fission gas release model**  
Xe, Kr diffusivity in UCO
- **Fission product diffusivity**  
Silver diffusion in SiC, Pd  
Penetration

## TRISO particle

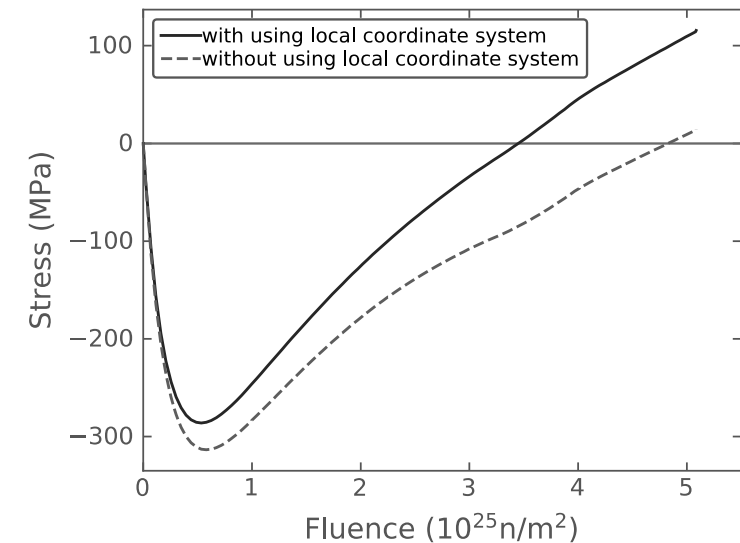
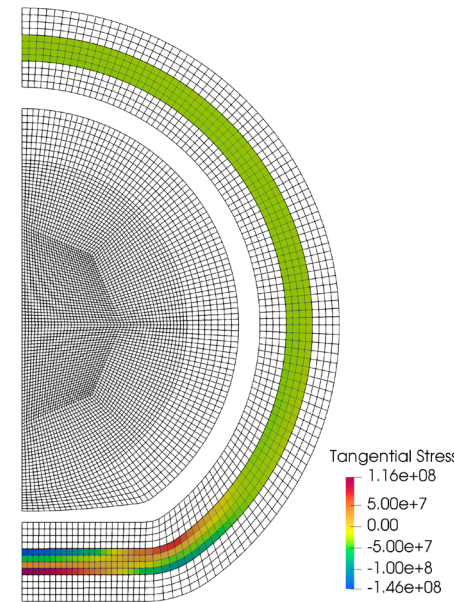
- **Thermal-mechanical modeling**
  - **Failure analysis:** asphericity, IPyC cracking, and debonding
- **Fission product diffusion through layers**

## Pebble and compact modeling

- **Failure probability calculation**  
Monte Carlo and Fast Integration Approach
- **Fission product diffusion through matrix**
- **Particle-matrix interaction**

## 2D Axisymmetric Aspherical Particle


- Computing the stress in aspherical particles is highly dependent upon the coordinate system that is used
  - A local coordinate system is used to properly account for the anisotropic nature of the materials
  - The local coordinate system predicts failure at an earlier fluence



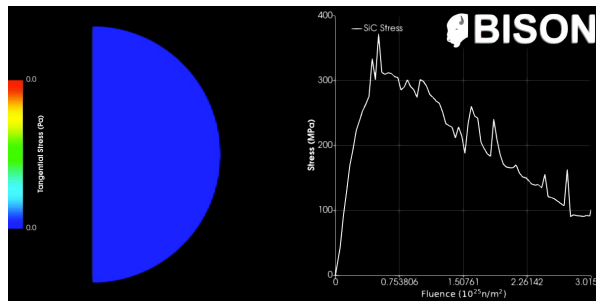


# TRISO Failure Modes

- **Mechanical**
  - Pressure vessel failure
  - Irradiation-induced PyC failure leading to SiC cracking
  - IPyC-SiC / Buffer-IPyC partial debonding
- **Thermochemical**
  - Kernel migration
  - SiC thermal decomposition
  - Fission product attack of SiC
  - Corrosion of SiC by CO



# BISON Example: TRISO Failure Analysis



Category	Parameter	Nominal values $\pm$ Standard Deviation
Particle geometry	Kernel diameter ( $\mu\text{m}$ )	$425 \pm 10$
	Buffer thickness ( $\mu\text{m}$ )	$100 \pm 10$
	IPyC/OPyC thickness ( $\mu\text{m}$ )	$40 \pm 3$
	SiC thickness ( $\mu\text{m}$ )	$35 \pm 2$
	Particle asphericity (SiC aspect ratio)	1.04
Fuel properties	IPyC density ( $\text{g/cm}^3$ )	$1.90 \pm 0.02$
	OPyC density ( $\text{g/cm}^3$ )	$1.90 \pm 0.02$
	IPyC/OPyC BAF	$1.05 \pm 0.005$

MOOSE

Perform Monte Carlo simulation  
Sampling parameters

Run 1D simulation  
At each time step

BISON

Check IPyC cracking

Check SiC pressure vessel failure  
(adjust stress to account for asphericity)

Check SiC failure due to IPyC cracking

Determine SiC failure  
 $\sigma_{\text{correlation}} > \text{strength sampled from Weibull } (\sigma_{\text{ms}}, m)$

No: next time step

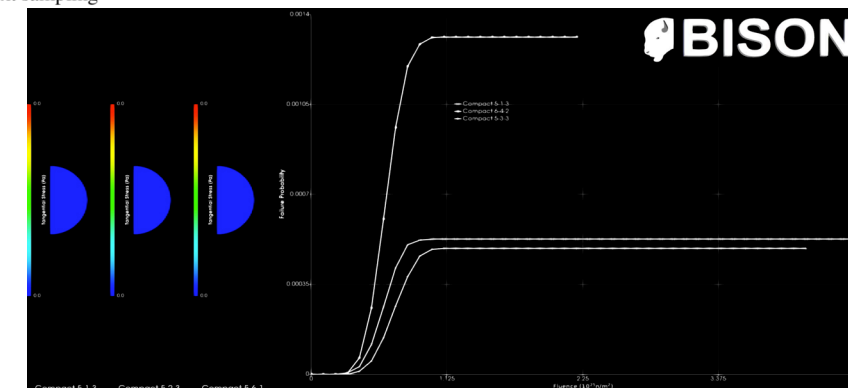
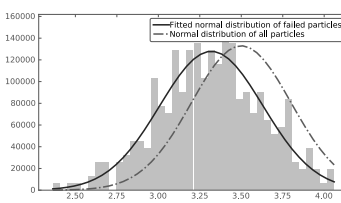
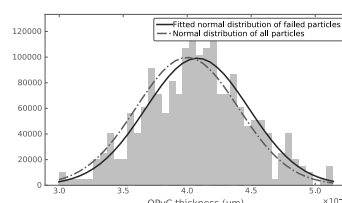
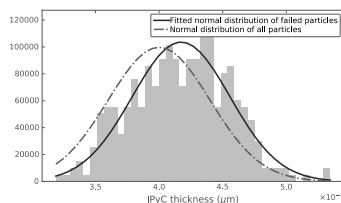
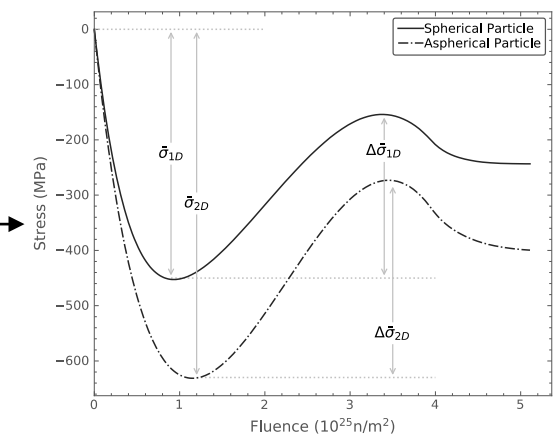
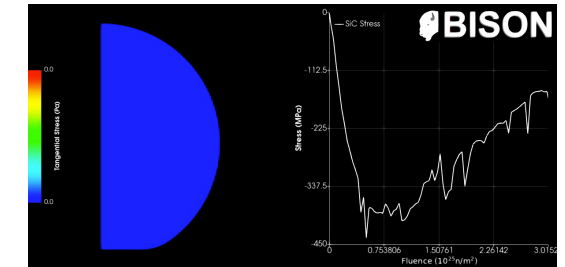
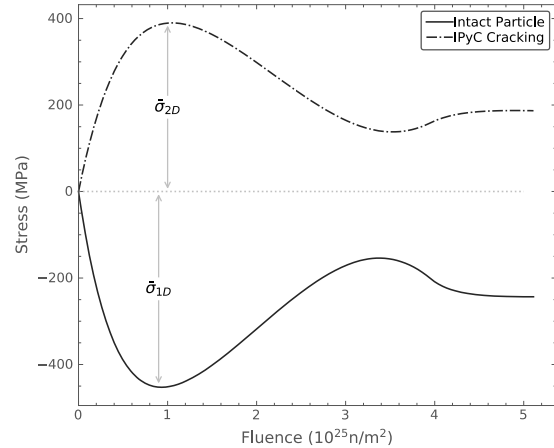
YES

Last sampling?

No: next sampling

YES

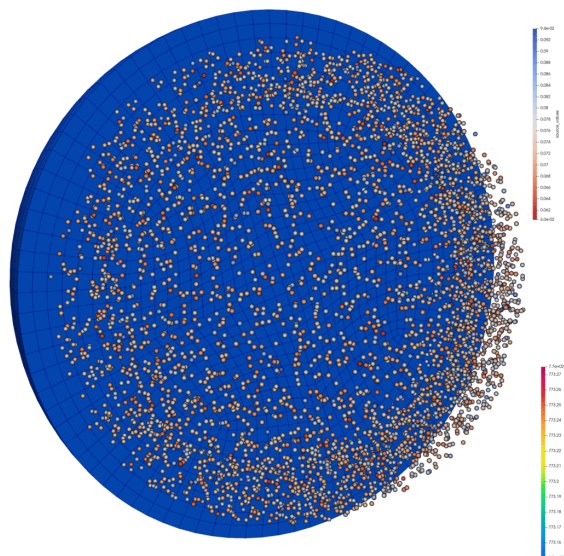


Compute Statistics



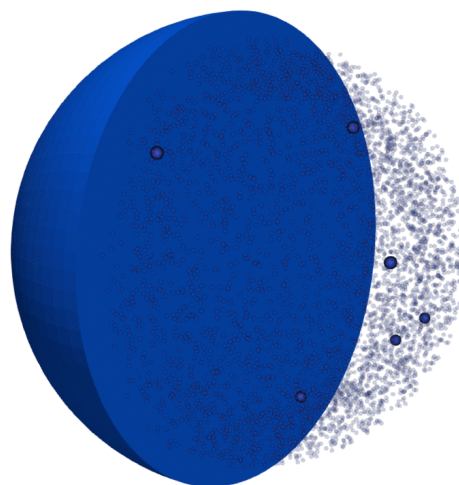


# BISON Example: Fission Product Diffusion in Pebble


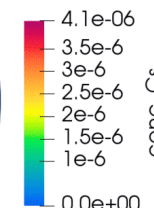
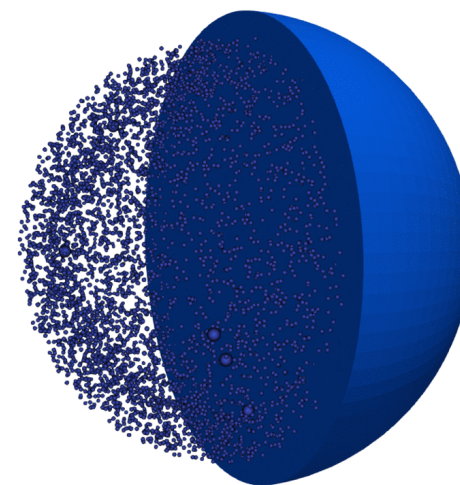
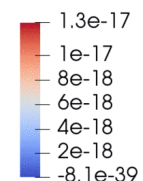
RADIUS (CM)	2.000
SHELL LAYER THICKNESS (CM)	0.200
FUEL LAYER THICKNESS (CM)	0.420
(AGR-5/6/7) TRISOS	9022
U-235 ENRICHMENT (% WT)	19.55




Heat point source



Cs point source



9012 intact particles



10 failed particles

# BISON Metallic Fuel Capabilities

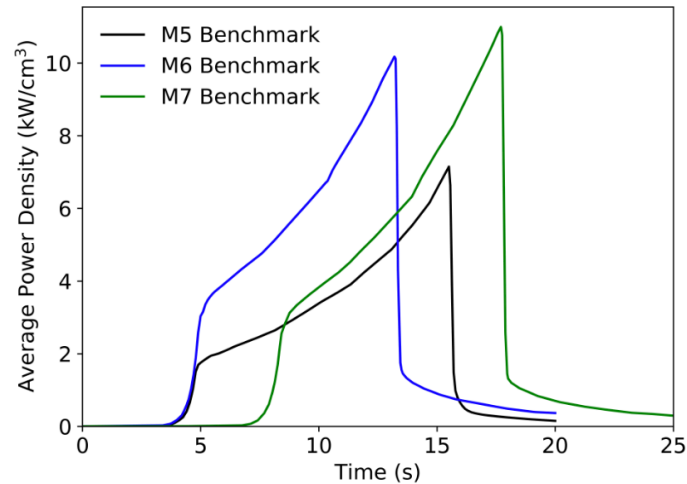
- Metallic fuel behavior
  - Temperature/species dependent thermo-mechanical properties
  - Anisotropic irradiation swelling
  - Thermal and irradiation creep
  - Fission gas release (porosity based)
  - Zr diffusion
  - Hot pressing pore collapse
- Sodium-filled gap with minimum thickness



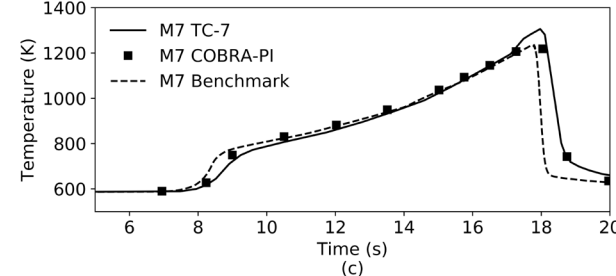
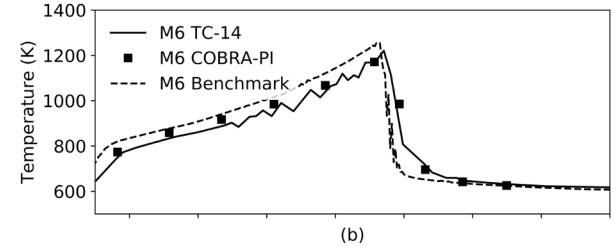
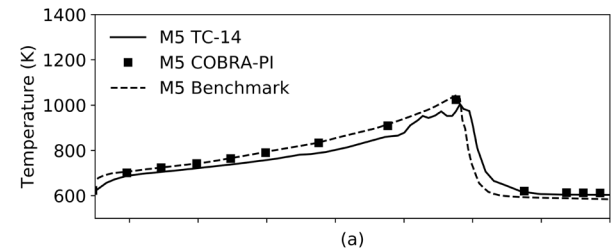
- Cladding behavior (HT9, D9, and 316 stainless steel)
  - Temperature dependent thermo-mechanical properties
  - Thermal and irradiation creep
  - Irradiation swelling
  - Failure and wastage correlations
- Sodium coolant channel
  - Fluid properties
  - Triangular subchannel
  - Single pin subchannel

# TREAT Transient Benchmarks

- Reactivity insertion transients on both binary and ternary metallic fuels
- Different peak power densities and durations of the transients
- Comparisons between COBRA and thermocouples are reasonable



Power densities



Coolant temperatures

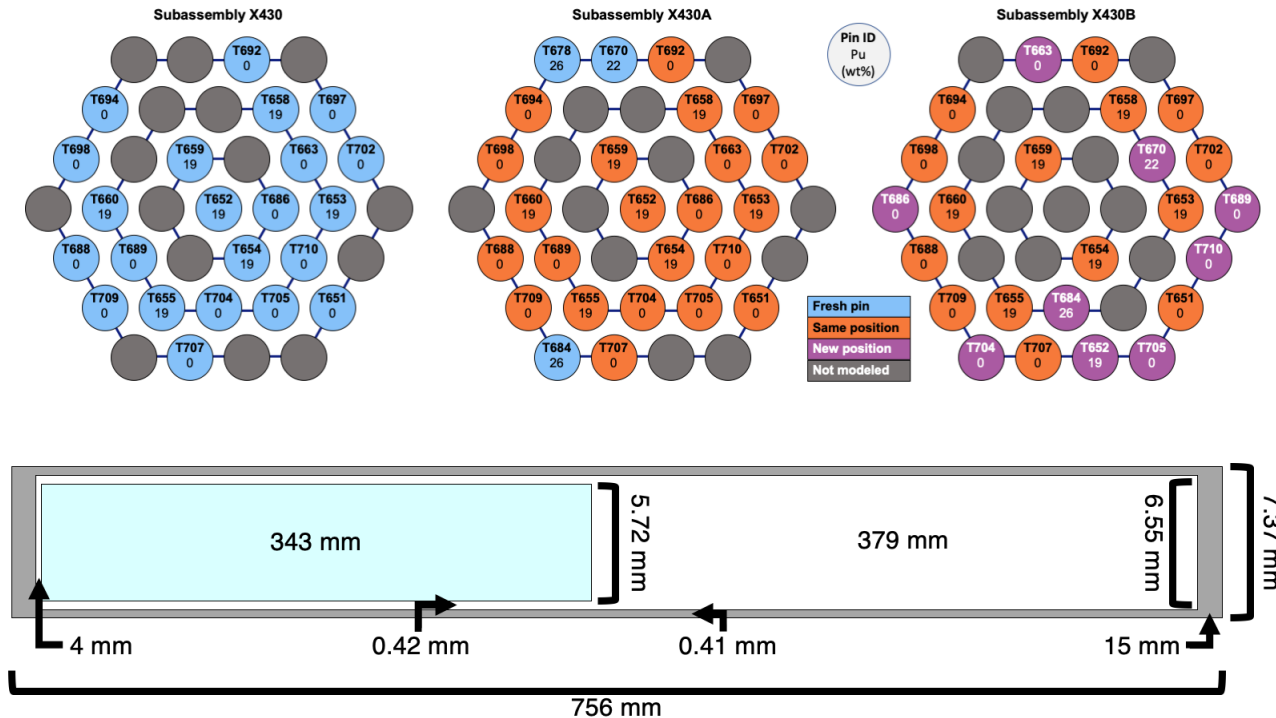
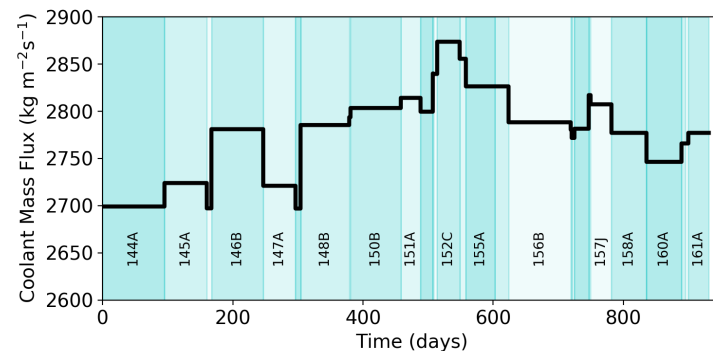
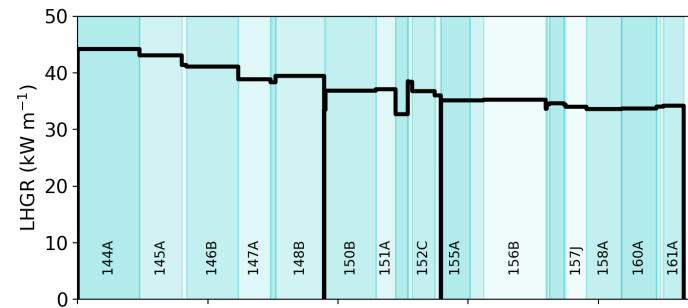
## Characteristics of the TREAT transient benchmarks

Characteristic	M5	M6	M7
Fuel type	U-19Pu-10Zr	U-19Pu-10Zr	U-10Zr
Cladding	D9	D9	HT9
Coolant channel	Annular tube	Annular tube	Annular tube
Peak burnup (at. %)	0.8	1.9	2.9
Slug radius (mm)	2.54	2.54	2.54
Gap width (mm)	0	0	0
Cladding thickness (mm)	0.38	0.38	0.38
Plenum height (cm)	24.4	25.24	25.24
Porosity	0.27	0.27	0.31
Bond sodium thermal conductivity (W/m-K)	73.7	73.7	73.7
Coolant	Sodium	Sodium	Sodium
Inlet temperature (K)	573	583	586
Inlet pressure (kPa)	413.7	413.7	455.1
Inlet mass flow rate (kg/m²-s)	3761	3761	4521
Flow area (cm²)	0.222	0.222	0.222
Hydraulic diameter (mm)	2.057	2.057	2.057
Heated perimeter (mm)	18.35	18.35	18.35
Heated diameter (mm)	4.84	4.84	4.84



# BISON Example: Metallic Fuel X430 Assessment

- EBR-II Experiment X430
  - 25 pins simulated (varying Pu)
  - Wide diameter in HT9 cladding
  - Varying power and coolant

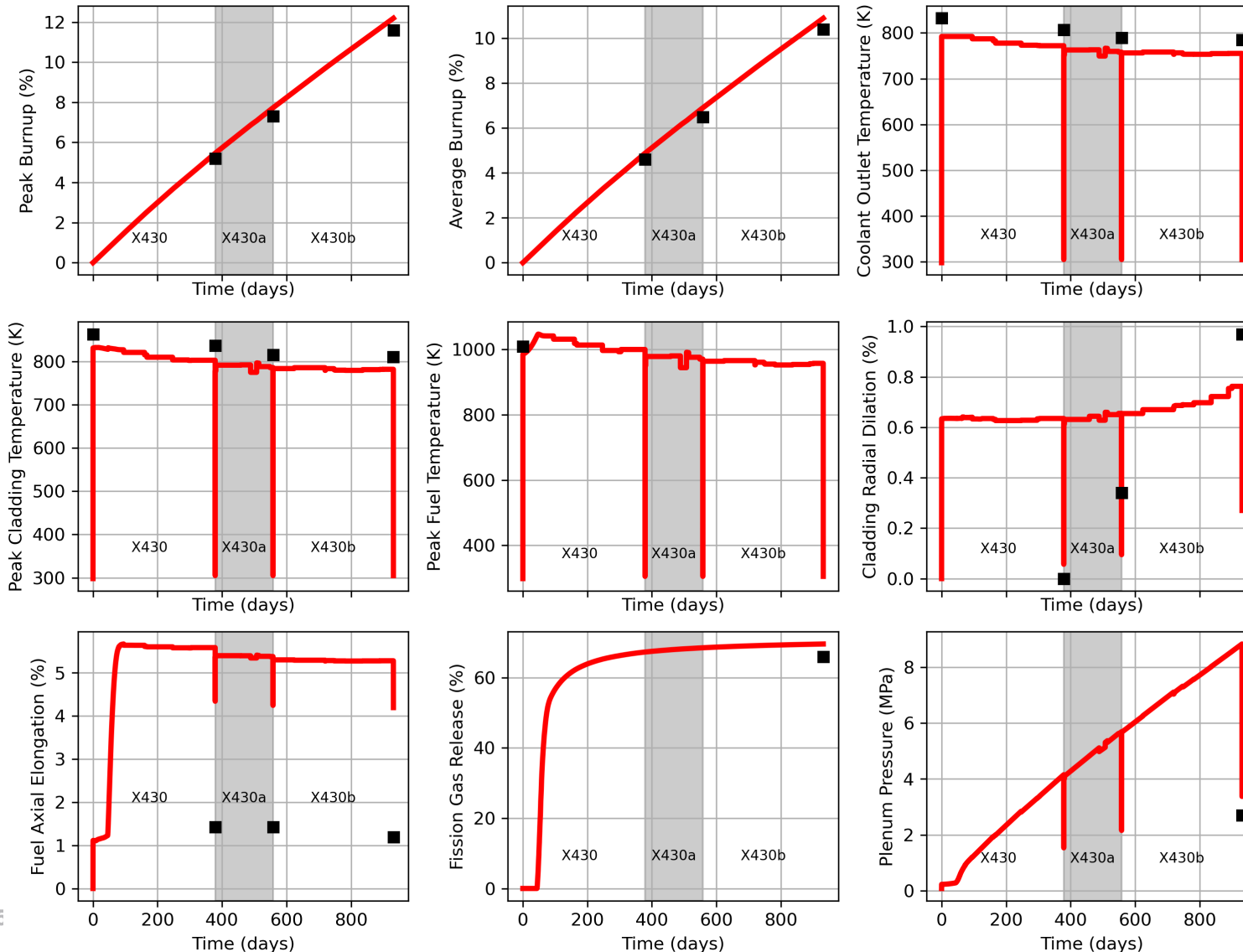


- 10 at% peak burnup
- Legacy calculations and PIE data available for comparison

\* Special thanks to Ian Greenquist @ ORNL

# BISON Example: Metallic Fuel X430 Assessment

Pin T654



- Good agreement of BISON (red) to legacy (black)
- Identified areas of improvement
  - Fuel axial elongation
  - Cladding radial dilation
  - Coolant and cladding temperature under-estimated
- Development continues in metallic fuel capabilities

# Summary

- BISON is fuel performance code capable of simulating a wide variety of fuel forms using many different geometric representations
- Studies illustrating of some of the capabilities for TRISO and metallic fuel modeling were provided
  - Individual TRISO particle behavior
  - TRISO failure modes
  - TRISO pebble involving thousands of TRISO particles
  - RIA transients in metallic fuel
  - Where available, comparisons to experiments are reasonable, and areas of further development have been identified



# Idaho National Laboratory

*Battelle Energy Alliance manages INL for the U.S. Department of Energy's Office of Nuclear Energy. INL is the nation's center for nuclear energy research and development, and also performs research in each of DOE's strategic goal areas: energy, national security, science and the environment.*

WWW.INL.GOV